






Results Matrix

Outcomes

Outcome:	1 Support for the effectiveness of employment and training policies in Ecuador	
		

Outputs: Annual Physical and Financial Progress

1 1. Support employability and improvements in the design and implementation of training and employment programs						Physical Progress					Financial Progress							
Outputs	Output Description	Unit of Measure	Baseline	Baseline Year	Means of verification		2023	2024	2025	EOP		2023	2024	2025	EOP	Theme	Fund	Flags
1.1 Tools designed/strengthened	Tool for skills survey for employers, including the design of the questions, indicators, processing of results and	Tools (#)	0	2023	Document provided by the consultant with the description of the survey design, interviews with different stakeholders, support to the Ministry of Labor	P	1	0	0	1	P	45000	0	0	45000	Labor Markets	W2E	
						P(a)	1	0	0	1	P(a)	45000	0	0	45000			
						A					A							
1.2 Pilot interventions implemented	Instrument design (technological tool) and implementation of the pilot together with the Ministry of Labor	Pilots (#)	0	2023	Pilot implemented and consolidated database with the pilot results	P	1	0	0	1	P	15000	0	0	15000	Labor Markets	W2E	
						P(a)	1	0	0	1	P(a)	15000	0	0	15000			
						A					A							
1.3 Technical notes created	Labor market diagnosis with a focus on specific groups	Notes (#)	0	2023	Document provided by the consultant	P	0	1	0	1	P	0	12500	0	12500	Labor Markets	W2E	
						P(a)	0	1	0	1	P(a)	0	12500	0	12500			
						A					A							
2 2. Support the improvement of labor policy through secondary regulations and strengthening of the MDT						Physical Progress					Financial Progress							
Outputs	Output Description	Unit of Measure	Baseline	Baseline Year	Means of verification		2023	2024	2025	EOP		2023	2024	2025	EOP	Theme	Fund	Flags
2.1 Technical notes created	Technical note on secondary regulation analysis and reform proposals for specific populations	Notes (#)	0	2023	Documents provided by the consultant	P	0	1	0	1	P	0	15000	0	15000	Labor Markets	W2E	
						P(a)	0	1	0	1	P(a)	0	15000	0	15000			
						A					A							
2.2 Diagnostics and assessments completed	Report of the support activities and strengthening proposal of the research area of the MDT, and technical support on the design	Diagnostics (#)	0	2023	Document provided by the consultant	P	0	1	0	1	P	0	35000	0	35000	Labor Markets	W2E	
						P(a)	0	1	0	1	P(a)	0	35000	0	35000			
						A					A							
2.3 Assistance related to project preparation supported		Report (#)	0	2023	Document provided by the consultant	P	1	0	0	1	P	27500	0	0	27500	Labor Markets	W2E	
						P(a)	1	0	0	1	P(a)	27500	0	0	27500			
						A					A							

Other Cost

Total Cost

	2023	2024	2025	Total Cost
P	\$87,500.00	\$62,500.00		\$150,000.00
P(a)	\$87,500.00	\$62,500.00		\$150,000.00
A				