







Results Matrix

Outcomes

Outcome:	1 Countries in the Caribbean count with evidence about the effectiveness of training programs aimed at improving labor market outcomes of workers										
Indicators		Flags*	Unit of Measure	Baseline	Baseline Year	Means of verification	2023	2024	2025	EOP	
1.1 Number of countries in the Caribbean with evidence about the effectiveness of training programs.			Documents	0.00	2022	Datasets and reports about the status of digital transformation and digital skills and occupational	P	0.00	0.00	1.00	1.00
							P(a)	0.00	0.00	1.00	1.00
							A				1.00
Outcome:	2 Countries in the Caribbean count with a diagnosis and implementation plan of strategies to effectively provide workers with the digital skills required by firms.										
Indicators		Flags*	Unit of Measure	Baseline	Baseline Year	Means of verification	2023	2024	2025	EOP	
2.1 Number of countries in the Caribbean with a DTI pilot designed to provide workers with the digital skills required by			Documents	0.00	2022	Regional report and DTI design documents	P	0.00	0.00	1.00	1.00
							P(a)	0.00	0.00	1.00	1.00
							A				1.00
Outcome:	3 Countries in the Caribbean count with updated evidence about digital skills and occupational demand										
Indicators		Flags*	Unit of Measure	Baseline	Baseline Year	Means of verification	2023	2024	2025	EOP	
3.1 Number of countries in the Caribbean with updated evidence about digital skills and occupational demand			Documents	0.00	2022	Reports with the results of the evaluation training programs	P	0.00	0.00	2.00	2.00
							P(a)	0.00	0.00	2.00	2.00
							A				2.00

CRF Indicator

Outputs: Annual Physical and Financial Progress

1 Identifying the demand for digital skills in the Caribbean						Physical Progress					Financial Progress					Theme	Fund	Flags
Outputs	Output Description	Unit of Measure	Baseline	Baseline Year	Means of verification	2023	2024	2025	EOP	2023	2024	2025	EOP					
1.1 Surveys conducted	Survey databases with information about the current demand for digital skills in the Caribbean.	Surveys (#)	0	2022	Document provided by the consultant and validated by IDB	P	0	1	1	2	P	2000	18000	20000	40000	Labor Markets	W2E	
						P(a)	0	1	1	2	P(a)	0	0	0	0			
						A					A							
1.2 Strategies designed	A regional report with strategies to effectively provide workers with the required digital skills.	Strategies (#)	0	2022	Technical note provided by the consultant and validated by IDB and local agency	P	0	0	1	1	P	2000	18000	15000	35000	Labor Markets	W2E	
						P(a)	0	0	1	1	P(a)	0	0	0	0			
						A					A							
2 Designing/Strengthening Digital Talent Initiatives for the Caribbean						Physical Progress					Financial Progress					Theme	Fund	Flags
Outputs	Output Description	Unit of Measure	Baseline	Baseline Year	Means of verification	2023	2024	2025	EOP	2023	2024	2025	EOP					
2.1 Technical notes created	A regional report (technical note) about the status of digital transformation and digital skills and occupational demand	Notes (#)	0	2022	Document provided by the consultant and validated by IDB	P	0	0	1	1	P	0	40000	35000	75000	Labor Markets	W2E	
						P(a)	0	0	1	1	P(a)	0	0	0	0			
						A					A							
3 Pilots of Digital Skills in the Caribbean						Physical Progress					Financial Progress					Theme	Fund	Flags
Outputs	Output Description	Unit of Measure	Baseline	Baseline Year	Means of verification	2023	2024	2025	EOP	2023	2024	2025	EOP					
3.1 Technical notes created	A report (working paper) with the results of the evaluation of a digital skills pilot in a Caribbean country.	Notes (#)	0	2022	Document provided by the consultant and validated by IDB	P	0	0	1	1	P	5000	45000	50000	100000	Labor Markets	W2E	
						P(a)	0	0	1	1	P(a)	0	0	0	0			
						A					A							

Other Cost

Total Cost

	2023	2024	2025	Total Cost
P	\$9,000.00	\$121,000.00	\$120,000.00	\$250,000.00
P(a)				
A				

CRF Indicator

Standard Output Indicator