







Results Matrix

Outcomes

Outcome:	1 Provide our clients with essential inputs for the design of effective labor policies aimed at women and atin America and Caribbean region.	
----------	--	--

 CRF Indicator

Outputs: Annual Physical and Financial Progress

1 Diversity studies						Physical Progress					Financial Progress					Theme	Fund	Flags		
Outputs	Output Description	Unit of Measure	Baseline	Baseline Year	Means of verification	2023	2024	2025	2026	EOP	2023	2024	2025	2026	EOP					
1.1 Technical notes created	Discrimination studies for people with disabilities, and indigenous populations.	Notes (#)	0	2022	Documents prepared	P	0	0	2	0	2	P	0	25000	25000	0	50000	Labor Markets	W2E	
						P(a)	0	0	2	0	2	P(a)	0	25000	25000	0	50000			
						A						A								
1.2 Surveys conducted	System accessibility survey	Surveys (#)	0	2022	Documents prepared	P	0	0	1	0	1	P	8000	24000	8000	0	40000	Labor Markets	W2E	
						P(a)	0	0	1	0	1	P(a)	8000	24000	8000	0	40000			
						A						A								
2 Gender studies						Physical Progress					Financial Progress					Theme	Fund	Flags		
Outputs	Output Description	Unit of Measure	Baseline	Baseline Year	Means of verification	2023	2024	2025	2026	EOP	2023	2024	2025	2026	EOP					
2.1 Technical models designed	Framework to generate gender data.	Models (#)	0	2022	Pilot report	P	0	0	0	1	1	P	10000	50000	30000	10000	100000	Labor Markets	W2E	
						P(a)	0	0	0	1	1	P(a)	10000	50000	30000	10000	100000			
						A						A								
3 Dissemination						Physical Progress					Financial Progress					Theme	Fund	Flags		
Outputs	Output Description	Unit of Measure	Baseline	Baseline Year	Means of verification	2023	2024	2025	2026	EOP	2023	2024	2025	2026	EOP					
3.1 Workshops organized	Dissemination and validation workshops	Workshops (#)	0	2022	Workshop implemented	P	0	1	1	1	3	P	0	3000	3000	4000	10000	Labor Markets	W2E	
						P(a)	0	1	1	1	3	P(a)	0	3000	3000	4000	10000			
						A						A								

Other Cost

Total Cost

	2023	2024	2025	2026	Total Cost
P	\$18,000.00	\$102,000.00	\$66,000.00	\$14,000.00	\$200,000.00
P(a)	\$18,000.00	\$102,000.00	\$66,000.00	\$14,000.00	\$200,000.00
A					

 CRF Indicator

 Standard Output Indicator