





Results Matrix

Outcomes

Outcome:	1 Analysis the digital ecosystem status and define a framework for the development of digital connectivity in Latin America and the Caribbean.									
Indicators	Flags*	Unit of Measure	Baseline	Baseline Year	Means of verification		2023	2024	2025	EOP
1.1 Development of an innovative agenda for the LAC region to the promotion of Digital Transformation		# of digital investments identified	0.00	2023	# of direct public investments identified in the Region to promote digital transformation	P	4.00	4.00	2.00	10.00
						P(a)	4.00	4.00	2.00	10.00
						A				0.00

 CRF Indicator

Outputs: Annual Physical and Financial Progress

1 Digital Ecosystem Diagnosis						Physical Progress					Financial Progress							
Outputs	Output Description	Unit of Measure	Baseline	Baseline Year	Means of verification		2023	2024	2025	EOP		2023	2024	2025	EOP	Theme	Fund	Flags
1.1 Diagnostics and assessments completed	Diagnosis on gathering information to assess the current status of digital connectivity in the Region	Diagnostics (#)	0	2023	(#) Diagnosis and assessments delivered	P	1	0	0	1	P	25000	0	0	25000	Broadband Services	W2C	
						P(a)	1	0	0	1	P(a)	25000	0	0	25000			
						A					A							
1.2 Diagnostics and assessments completed	Assess the status of the applications ecosystem in the LAC Region	Diagnostics (#)	0	2023	(#) Assessments delivered	P	1	0	0	1	P	25000	0	0	25000	Broadband Services	W2C	
						P(a)	1	0	0	1	P(a)	25000	0	0	25000			
						A					A							
2 Toolbox to promote digital development in LAC						Physical Progress					Financial Progress							
Outputs	Output Description	Unit of Measure	Baseline	Baseline Year	Means of verification		2023	2024	2025	EOP		2023	2024	2025	EOP	Theme	Fund	Flags
2.1 New databases created	Creation of a Database for Regional characterization	Databases (#)	0	2023	# of database delivered	P	0	1	0	1	P	0	20000	0	20000	Broadband Services	W2C	
						P(a)	0	1	0	1	P(a)	0	20000	0	20000			
						A					A							
2.2 Diagnostics and assessments completed	Sectoral Assessment to the identification of the main sectors of economic activity where access, education and use of	Diagnostics (#)	0	2023	(#) Diagnosis and assessments delivered	P	0	1	0	1	P	0	80000	0	80000	Broadband Services	W2C	
						P(a)	0	1	0	1	P(a)	0	80000	0	80000			
						A					A							
2.3 Policies designed	Design recommendations on regulatory reforms and public policies, including public-private investment	Policies (#)	0	2023	# of policies and recommendations delivered	P	0	1	0	1	P	0	50000	0	50000	Broadband Services	W2C	
						P(a)	0	1	0	1	P(a)	0	50000	0	50000			
						A					A							
2.4 Diagnostics and assessments completed	Cost-benefit analysis to measure the expected impact and economic returns of the proposed recommendations	Diagnostics (#)	0	2023	(#) Assessments delivered	P	0	0	1	1	P	0	0	50000	50000	Broadband Services	W2C	
						P(a)	0	0	1	1	P(a)	0	0	50000	50000			
						A					A							

Other Cost

Total Cost

	2023	2024	2025	Total Cost
P	\$50,000.00	\$150,000.00	\$50,000.00	\$250,000.00
P(a)	\$50,000.00	\$150,000.00	\$50,000.00	\$250,000.00
A				

 CRF Indicator

 Standard Output Indicator