







Results Matrix

Outcomes										
Outcome:	1 National coordination of waste management related strategies, policies, budgeting, and major investments in Suriname									
Indicators	Flags*	Unit of Measure	Baseline	Baseline Year	Means of verification	2023	2024	2025	EOP	
1.1 Number of times the standards, guidelines and policies supported by the TC are used as input to strategies,		Number (#)	0.00	2022	Citations in Public documents	P	0.00	0.00	1.00	1.00
						P(a)	0.00	0.00	0.00	0.00
						A				

CRF Indicator

Outputs: Annual Physical and Financial Progress

1 National Coordination in Solid Waste Management						Physical Progress				Financial Progress								
Outputs	Output Description	Unit of Measure	Baseline	Baseline Year	Means of verification	2023	2024	2025	EOP	2023	2024	2025	EOP	Theme	Fund	Flags		
1.1 Diagnostics and assessments completed	Assessment of the National Coordination for solid waste management developed	Diagnostics (#)	0	2022	Assessment including Terms of reference, licensing and enforcement system, revenue analysis and government capacity	P	0	0	1	1	P	20000	40000	20000	80000	Water and Sanitation	MAF	
						P(a)	0	0	1	1	P(a)	20000	40000	20000	80000			
						A					A							
2 Integrated Solid Waste Management Standards, Guidelines & Policies						Physical Progress				Financial Progress								
Outputs	Output Description	Unit of Measure	Baseline	Baseline Year	Means of verification	2023	2024	2025	EOP	2023	2024	2025	EOP	Theme	Fund	Flags		
2.1 Diagnostics and assessments completed	Terms of Reference for the development of Integrated Solid Waste Management Standards, Guidelines & Policies completed	Diagnostics (#)	0	2022	Terms of Reference for the for development of Integrated Solid Waste Management Standards, Guidelines & Policies	P	1	0	0	1	P	10000	0	0	10000	Water and Sanitation	MAF	
						P(a)	1	0	0	1	P(a)	10000	0	0	10000			
						A					A							
2.2 Diagnostics and assessments completed	Integrated Solid Waste Management Standards, Guidelines & Policies completed	Diagnostics (#)	0	2022	Document with the Integrated Solid Waste Management Standards, Guidelines & Policies for Surimane	P	0	0	1	1	P	10000	80000	50000	140000	Water and Sanitation	MAF	
						P(a)	0	0	1	1	P(a)	10000	80000	50000	140000			
						A					A							
2.3 Awareness raising campaigns designed/implemented	National awareness campaign strategy on the principles of sustainable waste management based on the 5 R principles	Campaigns (#)	0	2022	Report on the National awareness campaign strategy on the principles of sustainable waste management	P	0	0	1	1	P	0	0	20000	20000	Water and Sanitation	MAF	
						P(a)	0	0	1	1	P(a)	0	0	20000	20000			
						A					A							

Other Cost

Total Cost

	2023	2024	2025	Total Cost
P	\$40,000.00	\$120,000.00	\$90,000.00	\$250,000.00
P(a)	\$40,000.00	\$120,000.00	\$90,000.00	\$250,000.00
A				

CRF Indicator

Standard Output Indicator